# 2020 State Fact Sheet **TEXAS**

#### Children in Texas

Children under six

2,388,232

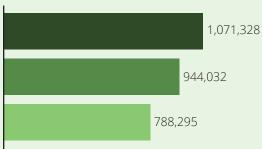
Children with all parents in the workforce

Children at or near poverty level

#### **Child Care Spaces**

2018 2019 As of July 2020

Child Care Center Spaces



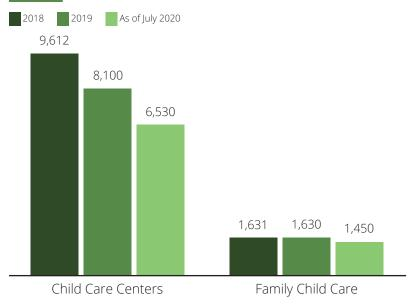
#### Family Child Care Spaces

19,415 19,421

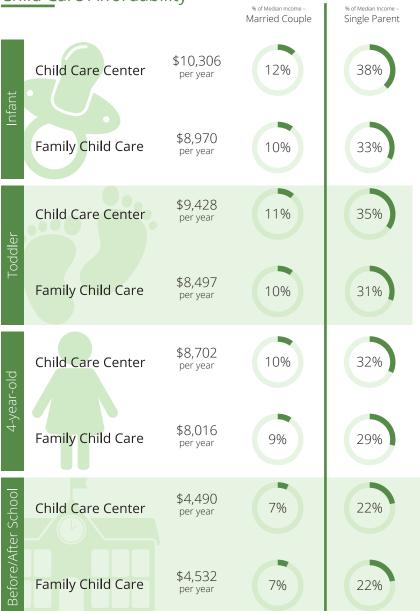
17,280







#### Child Care Affordability



## Child Care Affordability Cont'd

			% of Median Income – Married Couple	% of Median Income - Single Parent
Full-Time Summer	Child Care Center	NR	NR	NR
	Family Child Care	NR	NR	NR
Two Children	Child Care Center	\$19,008 per year	21%	70%
	Family Child Care	\$16,980 per year	19%	62%

## **Child Care Quality**

% of Nationally Accredited Programs

Child Care Centers

9%

Family Child Care Homes

3%

Quality Rating and Improvement System

1,643

total providers participating in QRIS

#### **CCR&R Services**



### Contacts





childcareaware org