2018 State Child Care Facts in the State of: Nevada



CHILD CARE NEED¹

POPULATION	NEVADA	UNITED STATES
Total residents	2,839,172	318,558,162
Children age birth to 4 years	180,440	19,853,211
Children age birth to 4 years living in poverty	43,305	4,614,933
Children age 5 to 11	262,137	28,723,602
Total families with children	289,994	33,506,082
Single parent families	105,318	10,934,829
Families in poverty	72,142	8,543,087
CHILDREN UNDER AGE 6 POTENTIALLY IN NEED OF CHILD CARE	NEVADA	UNITED STATES
Children in two-parent families, both parents in labor force Children in single-parent	70,451	8,627,436
families, parent in the labor force	65,959	6,341,151
Total children under age 6 potentially needing child care	136,410	14,968,587
NUMBER OF WORKING MOTHERS	NEVADA	UNITED STATES
With infants under one year	21,455	2,492,109
With children under age 6 only	45,377	5,559,717
With children age 6 to 17 only	125,299	14,802,290
With both children under age 6 AND children age 6 to 17	38,961	4,397,360
Married working mothers	124,835	15,768,714
Single working mothers	62,732	6,757,924

AVAILABILITY OF CHILD CARE²

SPACES IN CHILD CARE PROGRAMS	NEVADA
Total spaces/slots	59,906
Percent of spaces in child care center programs*	70%
Percent of total spaces in licensed FCC homes	2%
Percent of total spaces in school-age care programs	0%
Percent of total spaces in other programs Percentage spaces/slots of licensed programs	28%
Percent of licensed spaces for infants	NR
Percent of licensed spaces for toddlers	NR
Percent of licensed spaces for preschool- aged children	NR
Percent of licensed spaces for school-aged children	NR
*Does not include school-aged programs	

*Does not include school-aged programs

TYPES OF AVAILABLE CHILD CARE

TYPES OF CHILD CARE	NEVADA
Number of center-based child care programs	657
Percent of centers nationally accredited	7%
Do faith-based programs need to be	
regulated?	Yes
Number of regulated faith-based programs	NR
Number of family child care (FCC) homes	225
Percent of FCC homes nationally accredited	2%
Number of school-aged care programs	749
Percent of licensed programs with slots for school-aged children	60%
Percent of licensed programs with slots for ONLY school-aged children	0%
Number of other regulated child care centers	323
Number of other regulated FCC homes	1,023

CHILD CARE WORKFORCE

NUMBERS, INCOME, AND SUPPORT OF THE CHILD CARE WORKFORCE ³	NEVADA	United States
Child care workers (in centers)	3,920	562,420
Average annual income of child care workers	\$22,540	\$22,290
Total paid early childhood workforce ⁴	NA	2.2 million

FOR FURTHER INFORMATION

CCR&R CONTACTS	URL
The Children's Cabinet	www.childrenscabinet.org
Child Care Aware [®] of America	http://usa.childcareaware.org www.childcareaware.org

NOTES

- NA: Not Applicable ٠
- NR: Data Not Reported or Not Available

¹ Unless otherwise noted, statistics in the Child Care Need sections are from the American Community Survey, U.S. Census Bureau, 2012-2016 five-year estimates (http://factfinder2.census.gov/faces/nav/jsf/pages/index.xhtml). ² Unless otherwise noted, data for the rest of the Fact Sheet is provided by Child Care Resource and Referral Agencies for Child Care Aware® of America's 2018 State Fact Sheet

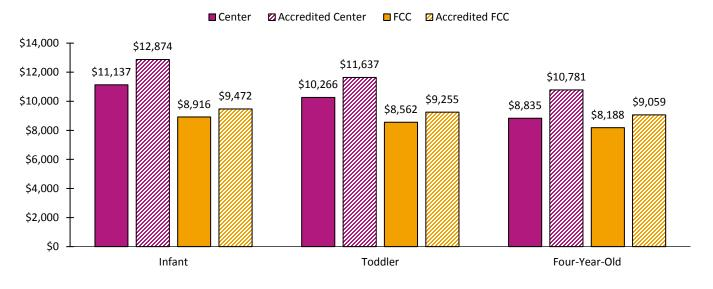
Survey. Data reflects the 2017 calendar year.

³ Unless otherwise noted, statistics in the Child Care Workforce sections are from the Occupational Employment Statistics, Bureau of Labor Statistics, 2017 data (https://www.bls.gov/oes/)

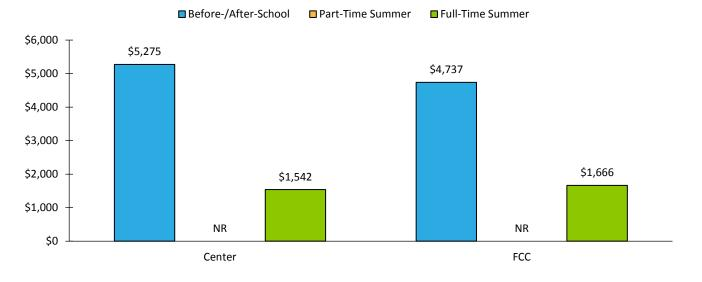
⁴Weiss E. & Brandon, R. N. (2010). *The Economic Value of the U.S. Early Childhood Sector.* Partnership for America's Economic Success.

2018 Cost of Child Care in the State of: **Nevada**

Annual Cost of Care for Young Children



Cost of Care for School-Age Children



2018 Child Care Resource and Referral Agencies in the State of: Nevada



CHILD CARE REFERRALS AND REQUESTS

CHILD CARE REFERRALS AND REQUESTS	NEVADA		
Total referral requests received	2,482		
Percent online requests	19%		
Percent telephone requests	20%		
Percent in-person or other requests	61%		
Requests by type of child care f	acility		
Percent of requests for centers	93%		
Percent of requests for FCC homes	68%		
Requests by age of childre	n		
Percent for infant care	29%		
Percent for toddler care	42%		
Percent for preschool-age care	35%		
Percent for school-age care (before- /after-school care)	19%		
Percent for school-age care (any summer care)	6%		
Requests by care hours needed			
Percent for full-time care	97%		
Percent for part-time care	6%		

REFERRALS TO LICENSE-EXEMPT PROVIDERS PROVIDED BY OFFICES OR AGENCIES IN NEVADA

✓

License-exempt child care homes
License-exempt child care centers
Other license-exempt care

REFERRAL STATISTICS BY TYPE	NEVADA
Families receiving referrals from CCR&Rs (annual)	2,055
Percent served by online referrals	12%
Percent served by telephone referrals	32%
Percent served by in-person or other referrals	57%
Families receiving consumer education information	2,055
How often do clients seeking early care typically have contact with a consumer education/referral agent?	2-3 Times

NON-TRADITIONAL HOURS REQUESTS TRACKED	NEVADA
Any outside 6am – 6pm Evening child care (after 6pm) Overnight child care Weekend child care Child care for mildly ill children Emergency child care Seasonal child care	√ √ √
Flexible/Rotating shifts child care	

TYPES OF CCR&RS

CCR&R CHARACTERISTI	cs	NEVADA
State-funded Network		No
TYPES OF TRAINING PROVIDED	TOTAL NUMBER OF SESSIONS/VISITS	TOTAL NUMBER OF UNDUPLICATED PARTICIPANTS SERVED
Training for child care providers Training for school-	347	7,419
age child care providers On-site technical	NA	NA
assistance for child care providers On-site technical	2,519	286
assistance for school-age care programs	13	6
Training for parents	172	1,230

SPECIAL REQUESTS

REFERRALS BY AGE GROUP	Non- Traditional Hours Requests	CHILDREN WITH SPECIAL NEEDS REQUESTS	Homeless Children Requests
Number for infant care	329	31	NR
Number for toddler care	545	53	NR
Number for preschool-age care	451	57	NR
Number for school-age care	410	56	NR
Total	1,311	155	NR

LANGUAGES ACCOMODATED BY CCR&R STAFF	STAFF Speak	ACCESS TRANSLATION SERVICES	Provide Print Materials
English Spanish Chinese Tagalog Vietnamese French Korean German Other	* *	NA ~ ~ ~ ~ ~ ~ ~	* *

2018 Facts about QRIS, Health, and Emergency Preparedness in the State of:



Nevada

QRIS IMPLEMENTATION AND PARTICIPATION

QRIS DATA	NEVADA	
Does the state have a Quality Rating and Improvement System?	Yes Nevada Silver State Stars	
Name of QRIS		
QRIS Website	http://www.nvsilverstatestars.org/	
How is QRIS Implemented?	Implemented statewide	

PARTICIPATION IN STATE-WIDE QRIS	
Center-Based Programs	
Number of Programs	193
Capacity of Programs	20,617
Number of Programs at Top Level	10
Capacity of Programs at Top Level	671
FCC Home Programs	
Number of Programs	9
Capacity of Programs	64
Number of Programs at Top Level	NR
Capacity of Programs at Top Level	NR
School-Age Programs	
Number of Programs	0
Capacity of Programs	0
Number of Programs at Top Level	NA
Capacity of Programs at Top Level	NA
Other Programs	
Number of Programs	68
Capacity of Programs	3,215
Number of Programs at Top Level	4
Capacity of Programs at Top Level	147

CHILD CARE PROGRAMS $\underline{Required}$ to Participate in State-wide QRIS

 Child Care Centers participating in the CCDF Subsidy program

CHILD CARE PROGRAMS THAT MAY PARTICIPATE IN STATE-WIDE QRIS

- Licensed center-based programs
- Licensed family child care homes (Washoe and Clark County only at this time)
- School District Pre-K Programs

ROLE OF CCR&RS IN QRIS	NEVADA
Coaching	\checkmark
Training	\checkmark
Monitoring	
Recruitment of New Programs	\checkmark
Community Outreach	
Data Analysis & Reporting	
Other	

EMERGENCY SERVICES PROVIDED BY CCR&RS

RESOURCES TO HELP PROGRAMS PLAN FOR POTENTIAL EMERGENCIES PROVIDED BY STATE OR LOCAL CCR&RS
 Training opportunities are available Technical assistance is available
Resources provided by state or local CCR&Rs in response to an emergency in 2017 ¹
None

SUPPLEMENTARY HEALTH PROGRAMS

SUPPLEMENTARY HEALTH PROGRAMS	NEVADA
Does state have any voluntary quality recognition programs (e.g., Breastfeeding Friendly or Healthy Child Care)?	Yes
Number of child care programs participating in the Child and Adult Care Food Program	42
Number of child care centers that specialize in inclusion or serving children with disabilities	NR
Does your state have a network for Mental Health Consultants for child care providers?	Yes

FAMILY ENGAGEMENT PROGRAMS

FAMILY ENGAGEMENT PROGRAMS OFFERED IN NEVADA

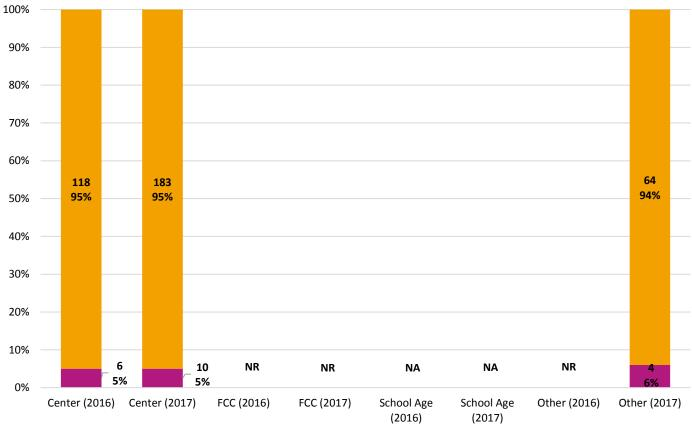
- Parents as Teachers (PAT)
- Strengthening Families Program (SFP) Initiative
- Home Visiting for Parents of Preschool Youngsters (HIPPY)

Note: These programs represent only those reported in Child Care Aware® of America's 2018 survey, and may not reflect all Family Engagement Programs offered within the state.

¹ This field only denotes whether services were provided; not all child care providers and not all states may have experienced an emergency in 2017.

Child Care Program QRIS Participation in the State of: Nevada

Number and Percentage of QRIS-Participating Programs at the Top Level, by Program Type



Programs at Top Level
Programs Not at Top Level